
# Time for WILTSHIRE

Visitor Map 2016




# TIMELESS Wonders


If you stand on Salisbury Plain at sunrise or sunset it's easy to understand why the ancient Britons believed Stonehenge was special, and even today people from across the globe make the pilgrimage here. Outstanding exhibition galleries at the Stonehenge visitor centre set the stone circle in its historic context.

At Avebury, where the great stone circle forms a huge ring enclosing part of the village, misty mornings can be magical. The wider landscape surrounding both monuments is home to numerous other ancient structures, so here you can truly touch the past. West Kennet Long Barrow is one of Britain's largest Stone Age burial sites, while the origins of Silbury Hill, the largest man-made mound in Europe, are lost in the mists of time.

Among Wiltshire's other iconic sights are its White Horses carved into the rolling chalk downs.

Salisbury Cathedral offers one superlative after another and the awesome sight of its spire soaring a breathtaking 123 metres (404 feet) into the air never fails to impress. Within the Cathedral's Chapter House you'll find an exhibition showcasing the best preserved of four original 1215 Magna Carta manuscripts. For an unforgettable experience, a Tower Tour leads you up narrow, winding staircases to the foot of the spire, 225 feet above ground where you can enjoy panoramic views across Salisbury.





"Wiltshire - where you can walk through time."






### **Avebury**

Explore the world famous stone circle and manor house in the heart of the ancient Wiltshire landscape


01672 539250 nationaltrust.org.uk/avebury

**National Trust** 



X3 FROM
BOURNEMOUTH TO
SALISBURY

SALISBURY NEW CANAL every 30mins in summer,





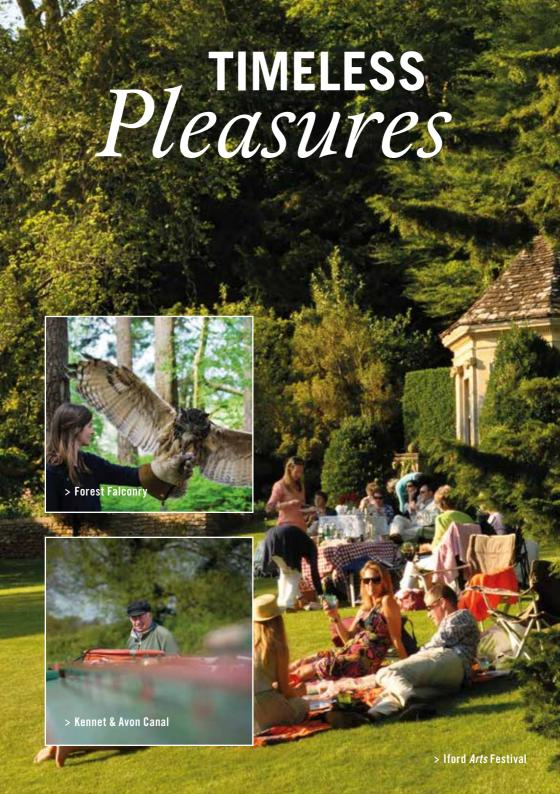


Step-into England's story





Step-into England's story



Whether your ideal break is calming, comforting, refreshing, or bursting with high adrenalin excitement, Wiltshire is the perfect antidote to overcrowded cities.

Our thriving arts scene is as inventive as it is engaging. Top quality venues include the South West's leading producing theatre, a music centre with 'the finest acoustic outside London', plus cinemas, arts centres and more. Our range of events is equally exciting, encompassing street theatre and dance, classical, jazz and world music, as well as carnivals, fairs, street and folk festivals.

You can team up with a local guide to discover tales of mystery, myth and legend, or try your hand at falconry, fishing or golf; pony trekking or a canal boat trip; a skydive or hot air balloon flight; a treasure hunt or off-road driving experience. If the weather throws a spanner in the works there are ample indoor activities to choose from too, from spas and cookery schools to escape games, go karting and laser combat.

Wiltshire has taken centre stage in a wide range of big screen and TV productions, from swashbuckling adventures to Jane Austen classics. Most recently, Wiltshire locations have featured in Downton Abbey, Poldark, Wolf Hall, War Horse and some of the Harry Potter films. Lacock, Castle Combe, Corsham, Stourhead and Great Chalfield Manor are among the filmmakers favourites and well worth a visit.

Peaceful, relaxed and unhurried the shopping streets of Salisbury and many historic Wiltshire towns are home to a wealth of independent retailers, as well as colourful markets and top notch designer outlets. We also pride ourselves on the quality of our food and drink, making the most of delicious local produce and keeping traditional specialities alive, with plenty of coffee shops, tearooms, pubs and restaurants around the county. For something a little different, why not follow the Saints and Sinners heritage



trail, which twins four of the county's historic churches with nearby pubs and hotels: visitchurches.org.uk/saintsandsinnerswiltshire

"Wiltshire: less tick-tock and more timeless pleasures to enjoy"

### SALISBURY PLAYHOUSE

Salisbury Playhouse is a professional producing theatre in the heart of Salisbury. Its varied programme includes plays, musicals, one night events, children's theatre and an annual traditional pantomime. The Café at the Playhouse is open six days a week for morning coffee, light lunches, afternoon tea or pre-show light bites.



### WILTSHIRE MUSIC CENTRE

Internationally-acclaimed 300-seat concert hall with 'the finest acoustic outside London' (Sean Rafferty, BBC Radio 3), hosting over 100 events a year: world-class classical, folk, jazz and world music concerts; children's music and storytelling shows; live broadcast opera and ballet; youth orchestras; festivals; free music sessions; and music workshops.



Map Ref: D1

Malthouse Lane, off Fisherton Street, Salisbury, SP2 7RA T: 01722 320333 E: ticketsales@salisburyplayhouse.com Open: Various times - all year round

Map Ref: F5

Ashley Road, Bradford on Avon, BA15 1DZ T: 01225 860100 E: boxoffice@wiltshiremusic.org.uk Open: Various times, all year round. For dates/prices of individual performances, please call or see website for details.

### www.salisburyplayhouse.com



### SALISBURY, STONEHENGE & SARUM TOURS



www.wiltshiremusic.org.uk



Travelling doesn't have to be stressful. Arrive relaxed, on time and unruffled with Value Cars, a bespoke chauffeur-driven experience in class and comfort.

Our fleet of Mercedes-Benz vehicles undertake corporate or private charter trips and from anywhere in the UK, with specialised services to and from all air and seaports.

Call us to discuss your transfer requirements.

We are very proud of our ancient heritage and are delighted to show visitors around the many sites of historic and cultural interest in the local area, including Stonehenge. As you travel along charming roads off the beaten track, we begin the magical step back in time and dive into the depths of history and discover the how? when? where? and why? of our ancient past, from Neolithic man to the present day. Our local guides provide unprecedented knowledge of the places of interest, special sights, restaurants, countryside, pubs and shopping in the area.

high-quality sound and our tours are multilingual in French, German, Italian, Japanese and English. Travel back with us in time (and in comfort).

A top-of-the-range Meder audio system ensures all guests experience

Units 7&8 Whittle Road, Churchfields Industrial Estate, Salisbury, SP2 7YS

T: 01722 333333 E: info@salisbury-valuecars.co.uk Opening times: Daily from 9am

Units 7&8 Whittle Road, Churchfields Industrial Estate, Salisbury, SP2 7YS T: 01722 421777 E: info@salisbury-valuecars.co.uk

Open: Daily from 7am. Travel in Luxury Mercedes Vehicles 1-16 seats

www.salisbury-valuecars.co.uk

Map Ref: F5

www.salisburystonehengetours.co.uk Map Ref: F5

### SALISBURY CITY GUIDES

Our professionally trained Blue Badge Guides, several with languages, will help you to discover Wiltshire's natural beauty and wealth of historic attractions. Our wide range of walks and tours can be personally tailored to suit your needs. Bespoke walks/coach groups by arrangement.



### AFROSAURUS BALLOONS LTD

Aerosaurus Balloons is a family-run company offering champagne hot air balloon flights throughout the South West of England. As the largest balloon flight operator in the West Country, we have over 25 years' experience & have flown more than 90,000 passengers over some of the most beautiful and spectacular landscapes in the LIK



Secretary, 10 Avon Terrace, Salisbury, SP2 7BT T: 07873 212941 E: info@salisburycityguides.co.uk Admission: See website for details City walk: 11am from Salisbury Information Centre, Fish Row; daily Apr-Oct;

We have various hand-picked launch sites across the South West and prices start from just £110 per person. We also offer group discounts and exclusive/private flight packages. Please visit www.ballooning.co.uk

www.salisburycityguides.co.uk

weekends Nov-Mar. Ghost walks: Fri May-Sep; Spooky Spectacular end Oct. Map Ref: F5 email mail@ballooning.co.uk or telephone 01404 823102 to book today.

www.ballooning.co.uk Map Ref: Various



Skydiving over Salisbury Plain is the experience of a lifetime and one you will never forget. Imagine an experience that puts your senses into overdrive. One that has your heart racing, the adrenaline pumping. And that leaves you so ecstatic you want to scream out loud. A tandem skydive is the ultimate adrenaline rush. When you jump out of a plane at 10-15,000 feet, you're putting your trust in a total stranger. Literally throwing yourself into the unknown. Freefalling at 125mph is an experience like nothing on earth. Beyond exhilarating, it defies description. The only way to understand it is to do it.

GoSkydive is a specialist tandem skydiving centre, fully regulated by and affiliated with the British Parachute Association. We specialise in customer focussed tandem skydiving days and over 14,000 people have jumped with us. Skydiving from an altitude of 10,000ft gives you approximately 25-30 seconds of freefall time. For a pulse-racing 60 seconds of freefall choose the 15,000ft skydive - it's the UK's highest!

Old Sarum Airfield, Salisbury, SP4 6DZ T: 01722 568244 E: info@goskydive.com

Prices: Prices vary - please call for details. Group discounts available

Open: All year round

www.goskydive.com



Solve the puzzles, crack the codes, defeat the locks and escape!

Locked in a room with your team you have only your wits to help you escape. Use elements of the room to find clues, unlock doors and unravel the mystery to escape within the hour.

Based on video games such as Crimson Room and Prison Escape, this is a real life adventure game.

Great for families, friends, hens, stags and colleagues.


Rated Excellent on TripAdvisor, these are some of our comments: "Amazing, Amazing, Amazing", "Excellent family activity", "Quite simply one of the best things we have done in ages", "Absolutely unique experience", "If you've got an hour to spare, do this. If you haven't got an hour to spare, make one, and do this".

11a Fisherton Street, Salisbury, SP2 7SU T: 01722 428980 E: info@salisburvescape.com

Prices: Please see website for details of prices and our current challenge

Open: 10am-8pm all year

www.salisburyescape.com Map Ref: F5 Map Ref: F5



#### INGRAMS OF SALISBURY

Large selection of handbags, small leather goods and luggage to include: Hidesign, Tula, Radley, Gianni Gonti, Kipling, Troop, David Jones, Sirco, CAT and Antler.



44 Catherine Street, Salisbury, SP1 2DD

T: 01722 333802 E: enquiries@ingramsofsalisbury.co.uk Open: All year Mon/Tue/Thur/Fri 9am-5.30pm; Sat 9am-5.15pm;

Wed 9am-5pm

www.salisbury-handbags-luggage.co.uk

Map Ref: F5

#### THE CATHEDRAL HOTEL

In the heart of Salisbury, close to the Cathedral and Market Place. Serving coffee and freshly cooked meals daily, from breakfast through lunch and evening dinner. All in a relaxed atmosphere with great service and fantastic value.



22 Queen Street, Salisbury

T: 01722 325726 Open Mon-Sat 8am-6pm, Sun 9.30am-5pm

www.crosskeysshopping.co.uk

7-9 Milford Street, Salisbury, SP1 2AJ

T: 01722 343700 E: info@cathedralhotelsalisbury.co.uk

Open: Daily for breakfast and all day dining.

www.nldsarumhotels.co.uk

Map Ref: F5

#### THE KING'S HEAD INN

The city-centre location of the King's Head has been occupied by an inn since at least the 15th century. Our menu offers excellent value with a wide range of dishes to choose from. As well as our indoor bar and restaurant we have a licensed outdoor area beside the River Avon. Cask marque accredited, free WiFi, children welcome.



1 Bridge Street, Salisbury, SP1 2ND

T: 01722 438400

Open: Seven days per week for breakfast, lunch and dinner

www.jdwetherspoon.co.uk

Map Ref: F5

#### RAI D'OR THAI BAR RESTAURANT

Oldest pub in Salisbury, circa 1292. Specialising in reasonably priced Thai food and local microbreweries (recent Regional Real Ale Pub of the Year). Call ahead or come early, as often busy mid-evening. Enjoy informal dining in a traditional English pub that still retains its original atmosphere. Vegetarian and gluten-free options available. Dogs on leads welcome.



69 Brown Street, Salisbury, SP1 2AS **T: 01722 327137 Open:** Mon-Sat 5pm-10.30pm.

www.raidor.co.uk

Map Ref: F5



### GRASMERE HOUSE

HOTEL , RESTAURANT , MEETING CENTRE WEDDINGS

STUNNING SALISBURY CATHEDRAL VIEWS

38 ensuite bedrooms

Bar, Lounge, Conservatory, Restaurant

LICENSED FOR WEDDINGS





# TIMELESS Nature

Easy to explore, yet off the beaten track, Wiltshire is one of Britain's best kept secrets. It's an enchanted place where you feel close to the earth and the ever-changing big skies. The landscape's mood alters with the seasons, connecting you not just to nature, but to time itself. See how the light changes the texture of the hills and think of others admiring the same spectacle over thousands of years.

Almost half the county's landscape lies within an Area of Outstanding Natural Beauty. From the gentle meadows of the Pewsey Vale to wilder expanses of upland, the North Wessex Downs is a nationally protected landscape. So too is Cranborne Chase and the West Wiltshire Downs, which stretches in a giant undulating swathe across the south of the county. Parts of north and west Wiltshire lie within the Cotswolds. where honey-coloured villages meld seamlessly into rolling hills. Acres of ancient woodland can be found in the Savernake Forest and on the borders of the New Forest National Park. And at the heart of the county lies the vast, untouched expanse of Salisbury Plain.


Miles of ancient drove roads and quiet country lanes make exploring Wiltshire a pleasure. Travelling under your own steam gives you time to appreciate Wiltshire's beautiful and varied landscape and with over 8,200 paths for walkers and cyclists our countryside might


well have been invented with outdoor pursuits in mind.

Wiltshire is blessed with an outstanding array of walks, offering something for all levels of enthusiasm. Follow in the footsteps of the ancient drovers, meander through our market towns or amble along the towpath of the Kennet & Avon Canal. Walk the Wansdyke, roam along the Ridgeway or tackle the Thames Path.

Seasoned experts, enthusiastic amateurs and nervous newbies alike will find plenty of on- and off-road cycle routes to suit their level of ability too, from short hops to long-distance trails. Whichever you follow, you'll find new stories around every corner.

Today life is hectic. Too hectic. We're all so busy. 24/7 this, 4G that. Forever rushing around. Time poor. Wiltshire is calming, comforting, refreshing. So escape to Wiltshire and let Wiltshire put back what the rest of the week takes out.





"If you're tired of the everyday, then it's time for Wiltshire!"

> North Wessex Downs Area of Outstanding Natural Beauty


# "It's time for Wiltshire"

00000


Avebury Stone Circle – 997 reviews Valid as of 1 December 2015



# Places Wiltshire h. for a very lo



Wiltshire has been a special place for a very long time and our World Heritage Site stands testament to the ages. Stonehenge and Avebury have a magnetism that has drawn people to them for centuries. Wiltshire is also rolling green downs, ancient woodlands and bustling market towns. Parish churches, historic houses and country inns. Timeless monuments and contemporary luxury. Arts and culture, festivals and events. Local ales and picnics in the park. In short, the England you love in one county.




Immortalised in the paintings of Turner and Constable the medieval city of Salisbury, is the perfect fusion of ancient and modern. If you pause on the edge of the water-meadows to take in the awesome sight of the Cathedral rising up from these lush green fields, it's easy to understand why this has been described as 'Britain's Best View' by

"In Wiltshire you can touch and feel the past."


readers of *Country Life* magazine. And Wiltshire has many other historic towns and villages to discover too. Friendly, relaxed and welcoming, each has something unique to offer, whether it be stylish independent shops and colourful markets, tempting pubs and restaurants, or great entertainment.

With archaeology collections of outstanding national importance, our museums are the perfect places to unearth the secrets of our journey through time. But history in Wiltshire is not only ancient. Later civilisations also left their mark, bequeathing tangible connections with the past, including a clutch of impressive castles. In centuries past, railways and canals were vital to Wiltshire's prosperity, as was the textile industry, and Wiltshire's industrial heritage can be experienced today at towns and attractions around the county.

Through the ages the drama and majesty of Wiltshire's landscape has offered the perfect backdrop for the homes of the privileged and wealthy. These magnificent stately homes frame stories that bring the history of



England to life. What's more, they come complete with equally outstanding surroundings, from acres of landscaped parkland to intimate formal and informal gardens making them the perfect places to step back in time whilst enjoying the present.



# 300<sup>th</sup> Anniversary 'CAPABILITY' BROWN

2016 sees the 300th anniversary of the birth of master landscaper Lancelot 'Capability' Brown. At Bowood he created a flowing mix of woodlands and lawns sloping down to a lake, a fitting setting for the impressive 18th century house designed by Robert Adam. The extensive grounds at Longleat also owe their magnificence to his ground-breaking vision, while the 16th century house is an outstanding example of high Elizabethan architecture.

Portrait of Lancelot 'Capability' Brown, c.1770-75, Cosway, Richard (1742-1821)/Private Collection/Bridgeman Images.

# **AMESBURY**

### The home of Stonehenge, historic Amesbury is an interesting town sitting on the River Avon.

Recognized as the oldest continuous living settlement in the country, dating back over 8000 years BC, before Stonehenge.

Offering accommodation, local shops, restaurants and inns - the town is a great stopping point for travellers and visitors to Stonehenge and south Wiltshire. With plenty of parking, including coach spaces in the town centre.

Discover a breath taking museum housing one of Britain's largest mesolithic collections and the amazing story of how life was before and around Stonehenge.

The 13th century George Hotel houses an Aviation Heritage Centre - showing the story of the first use of planes by the Military in the area. Also, the Antrobus Arms Hotel, famous for The Beatles, who stayed there whilst filming Help on Salisbury Plain. At Solstice Park you can see the mighty Ancestor sculpture, representing the earliest

settlers in Amesbury around 10,000 years ago. To the south of the town lies Archers Gate, named after the Amesbury Archer who was found nearby. A sculpture depicting the Archer stands in the arcade there and an incredible town mosaic can be seen, telling the story of Amesbury.

The town offers many interesting walks both in the Stonehenge Landscape and close to the River Avon. There is a 2 mile walk to Stonehenge from Amesbury across the historic

landscape, which is both invigorating and interesting.

To the north is Woodhenge - a neolithic site, which is an equally interesting site to visit. Closer to the town is Lords Walk which gives you a unique view of the River Avon as well as a nature walk down the old Lime Tree way.

Guides to these walks and other information can be found in the Community & Visitor Centre, in the town centre.

The 10th century church of St Mary and St Melor houses a 15th century clock that is believed to have been built for the Benedictine Abbey. Also, crusader crosses, royal floor tiles and see the story of Queen Eleanor of Provence, who was given a royal funeral in Amesbury in 1291.

For more information contact: Amesbury Community & Visitor Centre on 01980 622525, or Amesbury History Centre on 07522 312124.







### Arundells

Located in The Cathedral Close, Salisbury



Arundells, in Salisbury's Cathedral Close, reflects Sir Edward's time in public office and contains his collections of: paintings (including Wyllie, Singer Sargent, Piper, Churchill, Sickert, Augustus and Gwen John, John Nash, Lowry and many more), sailing and musical memorabilia, Oriental and European ceramics, cartoons, bronzes, photographs and much more, just as they were when he lived there, along with access to the beautiful two acre garden







2016: Open from 14th March to 9th November Daily except Thursday and Friday

The house and garden will be open for both general access and for pre-booked group guided tours Please visit our website for up to date information and admission charges

### ATWELL-WILSON MOTOR MUSEUM

We are a small friendly museum. Most exhibits are cars from the 1920s onwards. We also have motorcycles, mopeds and bicycles, interesting motoring memorabilia and a reconstructed 1930s style garage complete with cars. For more information visit the museum section of our website.



### **BOSCOMBE DOWN AVIATION COLLECTION**

A working museum in an historic WW1 hangar. With over 100 exhibits including 30 aircraft and cockpits to sit in we bring the history of test flight in the UK to life. Dress up in a flight suit and helmet, be a fighter pilot and watch restoration on real aircraft. Tours available. Gift shop and café on site. Group bookings welcome.



Downside, Stockley Lane, Calne, SN11 ONF T: 01249 813119 E: enquiries@atwellwilson.org.uk Admission: A £7 Ch £1 S £7 Open: 1 Jan-31 Mar & 1 Nov-31 Dec: Thur-Sun 11am-4pm; 1 Apr-31 Oct: Tue-Sun 11am-5pm. Also open Bank Holidays except Christmas Day Hangar 1 South, Old Sarum Airfield, Old Sarum, Salisbury, SP4 6DZ T: 01722 323636 E: norm3392@hotmail.co.uk Admission: A £8.50 Ch £6 (under 5s FREE) \$ £7 also students & serving members of HM Forces F £23

(2+2) Open: 14 Feb-1 Nov, Tue-Sun & Bank Holiday Mon, 10am-5pm. Rest of year: Sat/Sun, 10am-3pm. Closed: 24-26 Dec & 1 Jan.

### BOWOOD

www.atwellwilson.org.uk

A fantastic day out for all the family. Visit the magnificent home of the Lansdowne family set in beautiful 'Capability' Brown parkland. Children under twelve will enjoy the superb Adventure Playground, with life-size pirate ship, space dive, soft play palace and now the fabulous Tractor Ted's Little Farm



Map Ref: C4

### **BRAYDON MAIZE MAZE**

www.boscombedownaviationcollection.co.uk

Come and spend a day getting lost in the Wiltshire countryside! A family-run maize maze is a great day out for all ages; come and see what awaits you all in our a-maze-ing maize maze. We're just a few minutes away from Royal Wootton Bassett - come and visit us to Get Lost!



The Estate Office, Derry Hill, Calne, SN11 OLZ T: 01249 812102 E: reception@bowood.org

Admission: A £12 J (5-12yrs) £9 Ch (2-4yrs) £7 S £10 F £36

Open: Fri 25 Mar-Mon 31 Oct 2016: 11am-6pm

(5pm after the autumn clock change)

www.bowood.org Map Ref: C3 T: 01666 800001 E: info@braydonmaizemaze.co.uk Admission: A £6 Ch £4 S £4 F £15 Open: Late Jul-mid Sep: Mon-Fri 10am-7pm; Sat-Sun 10am-6pm.

Braydon Manor, Braydon, Swindon, SN5 OAG

www.bravdonmaizemaze.co.uk

Map Ref: B4

Map Ref: F5



### CASTLE COMBE CIRCUIT







Historic Wiltshire town & vibrant community

www.calne.gov.uk - 01249 814000

Enjoy a day at the West Country's family circuit where you can watch all the action as close as is possible in UK Motorsport! Our action-packed season features plenty of weekend and bank holiday race meetings that provide spectators with exhilarating racing on this, one of the country's fastest circuits. There's also a number of large car shows to enjoy from Performance Car Action Days, a Classic Car Racing Festival, a day dedicated to Minis and Rallyday; Europe's Premier Rally Car Show. If you fancy getting out there and experiencing the circuit for yourself, there are plenty of opportunities; from track sessions at Action Days to full Car and Bike Track Days to taking part in our Racing School. There are driving experiences to suit all ages and budgets including our hugely popular Startline Young Driver courses for under 17s. The circuit also hosts monthly car boot sales and an annual cycling festival.

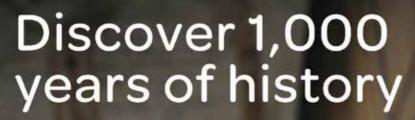
Castle Combe, Chippenham, SN14 7EY

T: 01249 782417 E: sales@castlecombecircuit.co.uk

Admission: Event dependent; race meetings from £10. Reduced rates for seniors, under 17s FREE. Open: See website or call for full details and dates of all public events.

www.castlecombecircuit.co.uk

Map Ref: C2



For a great day out, explore a thousand years of history in Wiltshire's beautiful churches:

- Stunning art, architecture and archaeology
- Romantic ruins and deserted villages
- Dazzling stained glass
- Serene churchyards
- Astonishing monuments



### CHOLDERTON CHARLIE'S FARM

Fun-filled rare breeds farm with lots of animals, tractor rides\*, pig races\* and indoor play barn. Plus outdoor play areas, gift shop, Ewe Tree Café serving lunches and refreshments throughout the day. 70-bed four star Youth Hostel open year-round also on site.\*At peak times only, weather permitting.



Amesbury Road, Cholderton, Salisbury, SP4 0EW
T: 01980 629438 E: choldertonrbf@aol.com

**Admission: A** £7.95 **Ch** £7.95 **Conc** £7.45 **F** £30 (2+2) Under 2s FREE. Prices subject to change - please call or visit the website.

**Open:** Summer: 10am-6pm; Winter: 10am-4pm.

www.choldertoncharliesfarm.com

Map Ref: E6

#### **CROFTON BEAM ENGINES**

Magnificent 200-year-old working steam engines still performing their original job. Amazing industrial archaeology in an unspoiled, rural setting overlooking the Kennet & Avon Canal. Engines, café, gift shop and licensed bar open every day mid-March to early October. (Entry to grounds, café and shop free except during annual steam gala).



Crofton Pumping Station, Crofton, Marlborough, SN8 3DW

T: 01672 870300 E: crofton@katrust.org.uk

Admission: Engines static: A £4.50 S £4 Under 16s FREE. Engines in steam: A £8 S £7 Under 16s FREE. Open: Every day (except Wed) from mid-Mar to early Oct.

www.croftonbeamengines.org

Map Ref: D6

### GREAT CHALFIELD MANOR AND GARDEN

Discover Great Chalfield Manor, a charming 15th century manor house with beautiful Arts and Crafts garden to explore. Romantic gardens offer terraces, topiary houses, gazebo, lily pond, roses and views across the spring-fed fishpond.



Mational Trust

Near Melksham, Wiltshire, SN12 8NH **T: 01225 782239 E: greatchalfieldmanor@nationaltrust.org.uk Admission:** Manor and Garden: **A** £9 **Ch** £4.50 **F** £22.50. Garden only: **A** £5,60 **Ch** £2.80 **F** £14. National
Ttust Members and under 5s go FREE. **Open:** 27 Mar-30 Oct. Garden:
11am-5pm (Tue-Thu), 2-5pm (Sun). Manor via guided tours: 11am, 12noon,
2, 3, 4pm (Tue-Thu), 2, 3, 4pm (Sun). Closed Mon, Fri, Sat.

www.nationaltrust.org.uk/great-chalfield-manor

Map Ref: D2



# Discover the Cotswold Water Park!

For watersports and walking, biking and birdwatching, angling and accommodation, there is something for everyone.

Call in to the Gateway Information Centre, South Cerney, just off the A419 to find out what you can do where in this unique landscape.

www.waterpark.org



### IFORD MANOR - THE PETO GARDEN

Iford Manor sits at the foot of the idyllic Frome river valley. Harold Peto lived here from 1899-1933 and created an Edwardian version of Tuscany. Romantic, terraced Italianate gardens cut into the hillside are characterised by pools, streams, statuary and buildings, including a quasi-mediaeval cloister.



PHOTO: PHILIP PEARCE

Bradford on Avon, BA15 2BA
T: 01225 863146 F: info@ifordmanor.co.uk

Admission: A £5.50 Ch (over 10 years) £5 Ch (under 10 years) FREE \$ £5 Open: Apr-Sep: Tue-Thu, Sat, Sun & Bank Holiday Mon 2pm-5pm (but closed 7 & 8 May). Oct: Sun only 2pm-5pm.

www.ifordmanor.co.uk

Map Ref: D1

# DISCOVER AWARD WINNING FISHERTON III MILL GALLERY · CAFE · STUDIOS · WORKSHOPS · EXHIBITIONS



108 Fisherton Street, Salisbury SP2 7QY Mon- Fri 10 - 5 Sat 9.30 - 5.30 www.fishertonmill.co.uk

### LANGFORD LAKES NATURE RESERVE



If you love birds and like walking by tranquil lakes then Langford Lakes is the perfect spot for you to visit. Nestled in the Wylye Valley between Salisbury and Warminster, it is an ideal place for bird watching. The four lakes provide a vital stopping off point and resident habitat for about 150 different bird species. The reserve has a relaxing atmosphere with good level paths for disabled access and you can enjoy watching wildfowl from five hides overlooking the lakes. Residents include kingfisher, water rail and gadwall. You can also get day tickets to fish on the Wylye for wild brown trout and grayling - catch and release only. The site has two centres which can be hired for children's birthday parties, meetings and small wedding receptions. No dogs allowed on site.

Duck Street, Steeple Langford, Salisbury, SP3 4PA T: 01380 725670 E: info@wiltshirewildlife.org Admission: FREE

Open: Dawn until dusk, 365 days per year

www.wiltshirewildlife.org Map Ref: F4

### THE KENNET & AVON CANAL TRUST, DEVIZES

Boat trips available on The Kenavon Venture on Wednesdays, Saturdays and Sundays plus special themed cruises. The Canal Museum holds a collection of artefacts exploring the history of the canal from construction, through near demise to its restoration



Canal Centre, Couch Lane, Devizes, SN10 1EB T: 01380 721279

E: office.manager@katrust.org.uk

Admission: Please see website or telephone for information Open: Mon-Fri 10am-4pm. For weekends please see website/telephone for more information. Boat cruises from Mar-Oct.

www.katrust.org.uk

Map Ref: D4

#### LARMER TREE

These beautifully laid out gardens were created by General Pitt Rivers in 1880. Originally designed as pleasure grounds for 'public enlightenment and entertainment', the Larmer Tree is an extraordinary example of Victorian extravagance. Recognised by English Heritage as a Garden of National Importance.



Rushmore Estate, Tollard Royal, Salisbury, SP5 5PY T: 01725 516971 Admission: A £4 Ch up to 14 £2.50 Under 5s FREE S £3 F £12 (2+3) Open: Gardens & Café 20 Mar-29 Oct, Sun-Thu 11am-4.30pm. Closed: 6-30 Jul for Larmer Tree Festival & 22 Aug-17 Sep for End of the Road Festival. Please check website for other occasional closures.

www.larmertreegardens.co.uk

Map Ref: G3



### Lacock Abbey, Fox Talbot Museum & **Village**

Discover 800 years of history at Britain's birthplace of photography. Explore furnished rooms, beautiful cloisters, wooded grounds and a quintessential English village, famous from film and TV.

Members and under 5s go free.

Lacock is near Chippenham, SN15 2LG 01249 730459 / www.nationaltrust.org.uk/lacock

National Trust







In 2016 Longleat celebrates the 50th anniversary of its incredible Safari Park. By introducing lions to the private estate in 1966, Longleat became the first drive-through safari experience outside of Africa. We now have over 1,000 animals which will be celebrated during, what will be, a fantastic year.

Join us to mark our birthday with great shows and events for all the family at Easter, and an African Summer will then take over the park with exciting parades, live shows and brilliant activities. The Festival of Light at Longleat, our stunning Chinese lantern festival, returns to top off the year of celebrations fit for a king!

For more details and to save up to 15%, book online at www.longleat.co.uk



### **MERE**

Mere, an historic small town adjacent to the A303, nestles beneath the South Wiltshire Downs. Mere has its own library (with computers and WiFi), information point, and first-rate museum. In the centre of the town you will find varied accommodation, a tearoom, pubs, antiques retailers, and local shops. There are two free car parks with toilets and coach parking. The National Trust garden at Stourhead is nearby.



T: 07856 700576 E: merechamber@outlook.com

www.merechamberoftrade.co.uk

Map Ref: F1

### THE MERCHANT'S HOUSE

The house of Thomas Bayly, a prosperous silk mercer, was rebuilt following the great fire of Marlborough in 1653. A fine timber and brick building was constructed, its interior panelled, brilliant with wall paintings and with a commanding oak staircase. Continuing conservation makes this a special visitor attraction.



132 High Street, Marlborough, SN8 1HN T: 01672 511491 E: admin@merchantshousetrust.co.uk

**Admission:** A £7.50 **Under 16s** £1 **Open:** Apr-Oct, visitor guided tour times 10.30am, 12noon, 1.30pm & 3pm, Tue, Fri & Sat, and by prior arrangement at other times.

www.themerchantshouse.co.uk

Map Ref: C6

### MOMPESSON HOUSE

The perfect Queen Anne townhouse. Imagine living here, walk down the fine oak staircase, enjoy the magnificent plasterwork and sit in the library. Fine furniture and important collection of 18th century drinking glasses. Peaceful garden with tea room. Our 2016 exhibition features the work of renowned artist and print maker. Rena Gardiner (1929-1999).



The Cathedral Close, Salisbury, SP1 2EL 💥 National Trust T: 01722 335659 E: mompessonhouse@nationaltrust.org.uk Admission: A £7 Ch £3.30 F £17.50 Garden only £1 National Trust Members: FREE Open: 12 Mar-30 Oct Sat-Wed 11am-5pm. Last admission 4.30pm. Open Good Friday; every day from 28 Jul-7 Sep; weekends only 26 Nov-18

www.nationaltrust.org.uk/mompesson-house

Dec 11am-3.30pm.

### OLD WARDOUR CASTLE

This unusual, 14th century hexagonal castle was built for luxury living and lavish entertainment and today provides a picturesque lakeside setting for picnics. An audio tour brings to life its long history and dramatic involvement in the Civil War.



ENGLISH HERITAGE

E: oldwardour.castle@english-heritage.org.uk Admission: Please call or visit our website for details - English Heritage Members FREE Open: Please call or visit our website for details.

Near Tisbury, SP3 6RR T: 01747 870487

www.english-heritage.org.uk/oldwardour

Map Ref: F3

### THE RIFLES BERKSHIRE & WILTSHIRE MUSEUM

Three attractions in one: military museum (the 250-year history of two local infantry regiments); historic house (one of the oldest in the Close); and beautiful riverside garden with views of Salisbury Cathedral. Home-cooked food in the Bernières Restaurant



The Wardrobe, 58 The Close, Salisbury, SP1 2EX T: 01722 419419

E: curator@thewardrobe.org.uk Admission: A £5 Ch £2 S £4 F £12 Garden Only: £1.50

Open: Feb Tue-Sat 10am-5pm. Mar-Oct Mon-Sat 10am-5pm, Sun 12noon-4.30pm. Nov Tue-Sat 10am-5pm. Closed Dec and Jan.

www.thewardrobe.org.uk

Map Ref: F5

### **ROVES FARM**

A great family day out, come rain or shine. Meet and feed the animals, animal racing, free tractor and trailer rides, children's craft sessions, indoor and outdoor adventure play areas. Special themed events during school holidays and special toddler activities every weekday during term time.

Sevenhampton, Swindon, SN6 7QG

T: 01793 763939 E: info@rovesfarm.co.uk



2 Jan-12 Feb & 31 Oct-30 Nov) Open: 2 Jan-30 Nov 10am-5pm

Admission: £9 per person (13 Feb-30 Oct); £7 per person (off peak,

www.rovesfarm.co.uk

Map Ref: B6

# The SALISBURY MUSEUM

www.salisburymuseum.org.uk

## Discover...

500,000 years of history on your



The King's House 65 The Close, Salisbury Wiltshire SP1 2EN Telephone 01722 332151

The Salisbury Museum is an independent charity 289850

### STOURHEAD

A living work of art - that's how a magazine described Stourhead when it first opened in the 1740s and we still try to keep the art of Stourhead alive today. Whether you are looking for garden treasures, art and history, family fun or a walk and coffee with friends - Stourhead is bursting with ways for you to enjoy yourself.



The Estate Office, Stourton, Warminster, BA12 6QD National Trust T: 01747 841152 E: stourhead@nationaltrust.org.uk

Admission: National Trust Members FREE, Please telephone or see website for other prices Open: Please telephone or see website for details.

www.nationaltrust.org.uk/stourhead

Map Ref: F1

#### **SWINDON & CRICKLADE RAILWAY**

Swindon & Cricklade Railway, Wiltshire's only standard gauge railway, runs heritage steam and diesel trains through the north Wiltshire countryside. Now with three stations, the railway provides a variety of events during the year, in addition to 'normal running days', eg The Easter Egg-Spress, the Wartime Weekend, Santa Specials and more.



Blunsdon Station, Tadpole Lane, Blundson, Swindon, SN25 2DA T: 01793 771615 E: scr@gmx.co.uk

Admission: A £6-£9 Ch £4-£7 S/St £5-£8 F £18-£28 Open: Mar-Oct: Sat & Sun: Nov: Sun: selected Wed in school holidays - see

website for details & dates of diesel & steam services.

www.swindon-cricklade-railway.org

Map Ref: B5



Gold and silver satchel mount from an Anglo-Saxon grave near Swallowcliffe, 7th century AD

doorstep

Free Annual Pass full price ticket

# Studley Grange



### Butterfly World and Farm Park

There's more than just Butterflies - we've got offers & meerkats as wellt Also all of your farmyord favourites for you to meet in our outdoor Farm Park.

### AN ALL WEATHER ATTRACTION...

Many individual craft shops offering a variety of handcrafted gifts
Groups and Coach Parties Welcome

Open Daily: Summer 10am-6pm; Winter 10am-4.30pm Farm Park: Summer 10am-5pm; Winter 10am - 3pm

Tel: 01793 852400 · Cefé: 01793 849653 Email: Info@studleygrange.co.uk www.studleygrange.co.uk

Hay Lane, Wroughton, Swindon, Wilts, SN4 9QT

**FOLLOW THE BROWN TOURIST SIGNS FROM M4 J16** 

### VINTAGE CLASSICS



Self-drive classic car hire.

Based in the beautiful county of Wiltshire, close to Bath and the Cotswolds. See the West Country differently with a romantic escape or a nostalgic trip down memory lane in an iconic classic car. Choose from Jaguar E-Type or Jaguar MKII (of Inspector Morse fame), Austin Healey 3000, MGC Roadster, Morris Minor Convertible, Alfa Romeo GTV, Alfa Romeo Spider, Audi Ur Quattro Turbo (as in the BBC's Ashes to Ashes), Triumph Stag, Daimler Sovereign or BMW 840. Live your dream of driving a classic car—the perfect way to view this mystical and romantic area. Tour suggestions can be provided.

Melksham

T: 01225 703377 E: info@vintage-classics.co.uk Hire Charges: From £145 per day

Open: All year round

www.vintage-classics.co.uk

Map Ref: D2

### TISBURY **₹**

Tisbury, in the valley of the River Nadder, is a hidden gem; an excellent base from which to explore the surrounding countryside. Parking in the car park is free; plus there is the bonus of a mainline railway station, with easy links to/from Salisbury, London and Exeter. The bustling high street of local shops, pubs and businesses is just a couple of minutes away.

Enjoy the superb network of public footpaths and bridleways, discover award-winning pubs, welcoming B&Bs and holiday cottages. Tisbury Post Office sells excellent walk books showcasing this beautiful, unspoilt Wiltshire countryside; or download maps from www.discovernadder.org.uk

Tisbury is home to (arguably) the largest Tithe Barn in the UK. Situated at the edge of the village and in use as an Arts Exhibition Centre, this stunning Grade I Listed Medieval Barn is well worth a visit.

Back in the centre of the village, the 12th century parish church of St John the Baptist boasts a 4,000 year old Yew tree, as old as Stonehenge itself.

Visit also the spectacular Old Wardour Castle, a fine example of a 14th century castle. It's 10 minutes' drive, or enjoy the walk via 5 miles of ancient footpaths and bridleways.

Tisbury is such a friendly place. People who visit rarely want to leave, so plan a visit to this most delightful corner of SW Wiltshire very soon.





Tisbury Parish Council, The Castle, Donhead St Andrew, SP7 9LG Tel: 01747 870200 E: tisburypc@gmail.com

www.tisbury-wiltshire-pc.gov.uk Map Ref: F3

### WADWORTH



#600**000**000

## BREWERY

VISITOR CENTRE & SHOP

The Brewery Visitor Centre is a FREE, self-guided exhibition which gives you an insight into the history and heritage of Wadworth & Co Ltd, as well as our traditional skills and crafts.

Open all year round Monday to Saturday from 10am - 5pm, we also offer guided Brewery Tours at 11am and 2pm daily, advanced booking advised (fee applies).





FREE Coach Parking available

FREE Visit\* for Group Organiser & Driver

Brewery Tours from £9.00 pp

\*Advanced booking essential. \*\*Minimum group number applies. Terms & Conditions apply, please contact the Visitor Centre for more details.

THE HEART OF WADWORTHSHIRE

T 01380 732277 www.wadworthvisitorcentre.co.uk

# www.facebook.com/wadworthbreweryvisitorcentre

www.twitter.com/Wadworthtours

### WARMINSTER





Warminster is a busy, friendly market town, first settled in Saxon times. It has many fine Georgian buildings, and hosts a wide variety of independent shops, with numerous cafés, restaurants and historic inns. Market day is Friday.

There are excellent road, rail and bus links, and ample car parking. In the heart of town the Lake Pleasure Grounds provide tennis courts, a boating lake, children's playground and skateboard park.

The Smallbrook Meadows Nature Reserve next to it is a lovely mosaic of water meadows between the Were and Wylye rivers. A short walk from the centre of town leads to the 30-mile circular walk around Salisbury Plain's Live Firing Range.

Longleat, Center Parcs, Stourhead, Bath and Salisbury are all within easy reach. The beautiful surrounding villages and countryside provide numerous opportunities for peaceful walking, cycling and riding.

Come and enjoy.

Discover Warminster at Warminster Community Hub, Central Car Park, Off Station Road, Warminster, BA12 9BT T: 01985 218548 E: discover@warminstercommunityhub.co.uk

### WILTON WINDMILL (NEAR MARLBOROUGH)

Built in 1821 and set high in the North Wessex Downs, Wilton Windmill is the only working windmill in the Wessex region. Picnic area and site accessible all year round. Guided tours, refreshments and stone ground flour available during opening times. Certainly well worth a visit. Come and see us.



Wilton, Near Marlborough, SN8 3SW T: 01672 870909 E: enquiry@wiltonwindmill.co.uk and on Facebook

www.facebook.com/WiltonWindmill Admission: A £4, S £2.50, Ch FREE


Open: From Easter to end Sep, Sun and Bank Hol Mon 2pm-5pm

www.wiltonwindmill.co.uk

Map Ref: D7


#### WILTSHIRE MUSEUM

Gold from the Time of Stonehenge - our nationally important award-winning displays tell the story of the prehistoric landscapes of Stonehenge and Avebury. Featured on TV, the Museum tells 500,000 years of Wiltshire's story, and includes a new Saxon gallery. There is lots for children to do with activities and interactives, as well as a busy exhibition and events programme.




41 Long Street, Devizes, SN10 1NS
T: 01380 727369 E: hello@wiltshiremuseum.org.uk
Admission: A £6 Conc £5 Ch FREE Open: Mon-Sat 10am-5pm;
Sun and bank holidays 12noon-4pm.

www.warminsterinfocentre.co.uk Map Ref: E2 www.wiltshiremuseum.org.uk Map Ref: D4



The only museum of American decorative and folk art outside the United States

www.americanmuseum.org | Claverton Manor, Bath | 01225 460503 | info@americanmuseum.org





for a comprehensive guide to the county

Simply search Wiltshire or Salisbury in the App Store or on Google play



Follow us on social media and keep up to date with what's happening in Wiltshire







VisitWiltshireLtd



visitwiltshire.co.uk

### FARLEIGH HUNGERFORD CASTLE

This impressive 14th century castle offers hidden treasures including rare medieval wall paintings in the chapel and lead 'death mask' coffins in the crypt. Let the audio tour bring the intriguing and often gruesome Hungerford family history to life.



Farleigh Hungerford, Nr Bath, BA2 7RS T: 01225 754026

E: farleighhungerford.castle@english-heritage.org.uk Admission: Please call or visit our website for details -English Heritage Members FREE

Open: Please call or visit our website for details

www.english-heritage.org.uk/farleigh

Map Ref: D1

### **FASHION MUSEUM**

A world-class collection of historical and contemporary dress, housed in the magnificent 18th-century Assembly Rooms. Must-see exhibitions for 2016 include 'A History of Fashion in 100 Objects' and 'Behind the Scenes'. Don't miss the dressing up area where you can try on replica fashions from the past.



Assembly Rooms, Bennett Street, Bath, BA1 2QH T: 01225 477789 E: fashion\_enquiries@bathnes.gov.uk Admission: A £8.75 \$ £7.75 Ch £6.75 F £27 0per: Jan-Feb 10.30am-4pm, exit 5pm; March-Oct 10.30am-5pm, exit 6pm; Nov-Dec 10.30am-4pm, exit 5pm

www.fashionmuseum.co.uk

Map Ref: C1



### **EXPLORE**

### **DISCOVER**

**EXPERIENCE** 

All weather family fun

Sparkford Yeovil Somerset BA22 7LH 01963 440804

Educational Charitable Trust, No: 292048





The Museum of Army Flying is based just outside Salisbury in the Hampshire countryside and tells the 100 year story of the British Army in the air. The Museum is open daily and houses over 35 fixed wing and rotary aircraft including the only complete collection of British Second World War gliders. A great day out for all the family, the Apache Café has excellent views across an active army airfield where visitors may see Apaches, Lynx and Gazelles taking off for training. The Café is also open daily and overlooks the aircraft themed play park. There is plenty of parking available and visitors are welcome to use the Café without purchasing museum admission.

Museum of Army Flying, Middle Wallop, Stockbridge, SO20 8DY

T: 01264 784421 E: info@flying-museum.org.uk Prices: A £10 Ch £7 S £8 F £32

Open: Daily 10am-4.30pm (except Christmas Eve, Christmas Day and Boxing Day).

www.armyflying.com

Map Ref: E7

ROMAN BATHS



One of the finest thermal spas of the ancient world, built 2,000 years ago around the country's only hot springs. A fine Roman museum, audio guides in eight languages and computer animations bring the experience to life. A special audio tour for children and a 'Bryson at the Baths' audio tour are available, and costumed characters appear on site every day. Visit on a summer evening and experience the Great Bath by torchlight until 9pm. During half term and summer holidays there is a full programme of events for the whole family. On a saver ticket you can also visit the Fashion Museum at the nearby Assembly Rooms, and the Victoria Art Gallery.



Abbey Church Yard, Bath, BA1 1LZ T: 01225 477785

E: romanbaths\_enquiries@bathnes.gov.uk Prices: A £15 (£15.50 July & Aug) Conc £13.25 Ch £9.50 F £44 Open: daily Jan-Feb 9.30am-5pm; Mar-Jun 9am-5pm; July-Aug 9am-9pm; Sep-Oct 9am-5pm; Nov-Dec 9.30am-5pm. Last exit 1 hour after these times.

www.romanbaths.co.uk

Map Ref: C1

## SHERBORNE CASTLE and GARDENS

Celebrating Capability Brown 1716-2016



Built by Sir Walter Raleigh in 1594 Home of the Digby's since 1617 Magnificent staterooms | Raleigh's kitchen Cellars museum | 40-acres of 'Capability' Brown gardens with stunning lakeside views

Castle, Gardens, Gift Shop & Tea Rooms Open daily, except Mon. & Fri., 25 March to 30 October 2016.

Gardens & Tea Rooms from 10am; Castle 11am.

www. sherbornecastle.com



EXPERIENCE THE GOLDEN AGE OF STEAM TRAVEL





Whether you are taking a trip down memory lane or making new ones, sit back, relax and travel through the heart of the English countryside by steam train.

WWW.WATERCRESSLINE.CO.UK TEL: 01962 733810



The oldest working silk mill in the UK still in its original building. Whitchurch Silk Mill is a Georgian water mill that weaves silk using 19th century machinery. A gem of industrial heritage in beautiful rural Hampshire.

Get together over coffee at the Riverside Café or browse for gifts in our shop.\*

Open all year Tuesday to Sunday and Bank Holidays 10.30am to 5pm call 01256 892065 for more details.

No entrance fee required to enjoy the Riverside Café or the shop.

Find us on Facebook

www.whitchurchsilkmill.org.uk

### WESTONBIRT, THE NATIONAL ARBORETUM

Westonbirt Arboretum is a carefully designed Victorian landscape situated in the Cotswolds. World-famous for autumn colour, but beautiful all year round, with spring flowers and leafy summer walks you can enjoy a day out in the arboretum in every season.



Tetbury, GL8 8QS

QUALITY ASSURED VISITOR ATTRACTION

T: 0300 067 4890 E: westonbirt@forestry.gov.uk Admission: A £6-£15 Ch £2-£7.50 Under 5s FREE St £4-£12 Open: We are open 364 days of the year, see website for times.

www.forestry.gov.uk/westonbirt

Map Ref: A7

### Wiltshire at Your **Fingertips**

### **Get Social**



@VisitWiltshire



VisitWiltshireLtd



@visitwiltshire



youtube.com/VisitWiltshire

### **General Information**

This guide has been produced by VisitWiltshire. No part of the publication may be reproduced in any form without written permission from VisitWiltshire © VisitWiltshire 2016

Details of businesses included within this guide are based on information supplied by them at the time of going to press. Whilst every effort has been made to ensure accuracy. VisitWiltshire can accept no liability for any errors or omissions.

This guide is also available to download from our website: visitwiltshire.co.uk/download and can be made available in other formats upon request.

Editor: Jenny Butler, Marketing Services Manager, VisitWiltshire

Email: iennybutler@visitwiltshire.co.uk

### **Getting Here is Easy**

Whether you're travelling by car, coach, train, air or sea, Wiltshire is easily accessible - go to visitwiltshire.co.uk/plan-your-visit for details. You can also plan your trip to and around the county at connecting wiltshire.co.uk

### **Key to Symbols & Abbreviations**



Enjoy England Visitor Attraction Quality Assurance Scheme



English Heritage Property





National Trust Property



Blue Badge Guide



Railway Station

**Pricing Abbreviations** 

A: Adult

Ch: Child

J: Junior F: Family

S: Senior

D: Disabled

St: Student

Conc: Concession

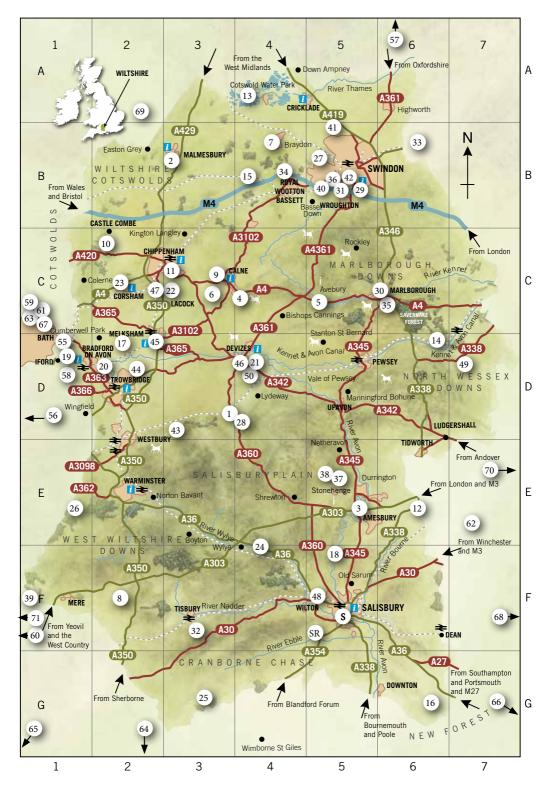
Printed on paper from well-managed sources. When you have finished with this guide, please recycle it or pass it on.

Front Cover Photo: Abbey House Gardens, Malmesbury Additional Photography: Charlie Ross, Chris Lock, Emma Kirkup, English Heritage, Jonathan Amos, National Trust.

# Attraction Map References (See map of Wiltshire overleaf)

( in the second	•	
Wiltshire Attractions	Map No	Map Ref
a' Beckett's Vineyard		D3
Abbey House Gardens	2	В3
Amesbury History Centre	3	E5
Atwell-Wilson Motor Museum	4	C4
Avebury		C5
Bowood	6	C3
Braydon Maize Maze	7	В4
Bush Farm Bison Centre	8	F2
Calne Heritage Centre	9	C3
Castle Combe Circuit	10	C2
Chippenham Museum & Heritage Centre	11	C3
Cholderton Charlie's Farm	12	E6
The Churches Conservation Trust	Various	Various
Cotswold Water Park	13	A4
Crofton Beam Engines	14	D6
Farmtastic Animal Farm	15	В4
Forest Falconry	16	G6
Great Chalfield Manor	17	D2
Heale House & Gardens	18	F5
Iford Manor - The Peto Garden	19	D1
Kennet & Avon Canal Trust, Bradford on Avon	20	D2
Kennet & Avon Canal Trust, Devizes	21	D4
Lacock Abbey, Village & Fox Talbot Museum	22	C3
Lady Margaret Hungerford Almshouses & Schoolroom	23	C2
Langford Lakes	24	F4
Larmer Tree	25	G3
Longleat	26	E1
Lydiard House & Park	27	B5
Market Lavington Museum	28	D4
McArthurGlen Designer Outlet Swindon	29	В5
The Merchant's House	30	C6
Museum of Computing	31	В5
Old Wardour Castle	32	F3
Roves Farm	33	В6
Royal Wootton Bassett Museum	34	В4
St Peter's Church, Marlborough	35	C6
STEAM - Museum of the Great Western Railway	36	B5
Stonehenge	37	E5
Stonehenge Landscape	38	E5

	Map No	Map Ref		
Stourhead	39	F1		
Studley Grange Butterfly World & Craft Village	40	B5		
Swindon & Cricklade Railway	41	B5		
Swindon Museum & Art Gallery	42	B5		
Three Daggers Brewery	43	D3		
Trowbridge Museum	44	D2		
Vintage Classics	45	D2		
Wadworth Brewery Visitor Centre	46	D4		
Whitehall Garden Centre	47	C2		
Wilton House	48	F5		
Wilton Windmill, Near Marlborough	49	D7		
Wiltshire Museum	50	D4		
Wiltshire's White Horses	Various	Various		
Salisbury Attractions				
Arundells	S	F5		
Boscombe Down Aviation Collection	S	F5		
Fisherton Mill - Gallery / Café /	S	F5		
Artist Studios				
Mompesson House	S	F5		
Old Sarum	S	F5		
The Rifles Berkshire & Wiltshire Museum	S	F5		
The Salisbury Museum	S	F5		
Salisbury Cathedral & Magna Carta	S	F5		
Salisbury Racecourse	SR	F5		
The Stonehenge Tour	S	F5		
The Young Gallery	S	F5		
Attractions on the Wiltshire Borders				
American Museum in Britain	55	D1		
Cheddar Gorge	56	Off D1		
Cotswold Wildlife Park	57	Off A6		
Farleigh Hungerford Castle	58	D1		
Fashion Museum	59	C1		
Fleet Air Arm Museum	60	Off F1		
Haynes International Motor Museum	71	Off F1		
Holburne Museum	61	C1		
Museum of Army Flying	62	E7		
Roman Baths	63	C1		
Royal Signals Museum	64	Off G2		
Sherborne Castle	65	Off G1		
Sir Harold Hillier Gardens	66	Off G7		
Victoria Art Gallery	67	C1		
The Watercress Line	68	Off F7		
Westonbirt, The National Arboretum	69	A2		
Whitchurch Silk Mill	70	Off E7		



# For local information, please contact one of the Information Centres listed below:

# AMESBURY COMMUNITY & VISITOR CENTRE

2 Flower Court, Amesbury, SP4 7JE

**☎** 01980 622525

## BRADFORD ON AVON TOWN COUNCIL

St Margaret's Hall, St Margaret's Street, Bradford on Avon, BA15 1DE

**a** 01225 864240

□ office@bradfordonavontowncouncil.gov.uk

# CALNE VISITOR AND COMMUNITY INFORMATION CENTRE

Bank House, The Strand, Calne, SN11 0EN 

□ 01249 814000 □ calne@calne.gov.uk

### CHIPPENHAM CUSTOMER SERVICES

High Street, Chippenham, SN15 3ER

☎ 01249 665970 🗷 enquiries@chippenham.gov.uk

# CORSHAM AREA INFORMATION CENTRE

Arnold House, 31 High Street, Corsham, SN13 0EZ

☎ 01249 714660 🗷 info@visitcorshamarea.co.uk

# CRICKLADE VISITOR INFORMATION POINT

Town Council Office, Ockwells, 113 High Street, Cricklade, SN6 6AE

☎ 01793 751394 🗷 admin@cricklade-tc.gov.uk

### **DEVIZES**

Visitor information is available at a number of locations in the town, including the Kennet & Avon Canal Museum and Wiltshire Museum. Contact Devizes Tourism Partnership c/o Wiltshire Museum, 41 Long Street, Devizes, SN10 1NS

☎ 01380 800400 🖼 tourism@devizes.org.uk

# MALMESBURY TOURIST INFORMATION CENTRE

### MARLBOROUGH TOWN COUNCIL

5 High Street, Marlborough, Wiltshire, SN8 1AA

**a** 01672 512487

≥ enquiries@marlboroughtowncouncil.gov.uk

# MELKSHAM TOURIST INFORMATION CENTRE

Church Street, Melksham, SN12 6LS

☎ 01225 707424 🗷 info@visit-melksham.com

### SALISBURY INFORMATION CENTRE

Fish Row, Salisbury, SP1 1EJ

**5** 01722 342860

□ visitorinfo@salisburycitycouncil.gov.uk

# TROWBRIDGE INFORMATION CENTRE

The Civic Centre, St Stephen's Place Trowbridge, BA14 8AH

☎ 01225 765072 (Option 3)

™ tic@trowbridge.gov.uk

### **VALE OF PEWSEY**

Visitor information for Pewsey and the surrounding area can be found at www.visitpewseyvale.co.uk

### WARMINSTER COMMUNITY HUB

Central Car Park, Off Station Road

Warminster, BA12 9BT

**a** 01985 218548

visitwarminster@btconnect.com

### WESTBURY VISITOR CENTRE

1 High Street, Westbury, BA13 3BN

**a** 01373 825784

info@westburyvisitorcentre.co.uk

For information before you travel, take a look at visitwiltshire.co.uk